WIIT takes your business above the clouds



Corporate Presentation

March 2025

Disclaimer

This document has been prepared by WIIT S.p.A. (the "Company") for information and discussion purposes only, it contains only summary information and, therefore, it is preliminary in nature. Furthermore, it has been drafted without claiming to be exhaustive.

This presentation ("Presentation") is confidential and, as such, has not been prepared with a view to public disclosure and, except with the prior written consent of the Company, it cannot be used by the recipient for any purpose nor can it be disclosed, copied, recorded, transmitted, further distributed to any other person or published, in whole or in part, by any medium or in any form for any purpose. Therefore, the recipient undertakes vis-à-vis the Company (i) to keep secret any information of whatever nature relating to the Company and its affiliates including, without limitation, the fact that the information has been provided ("Information"), (ii) not to disclose any Information to anyone, (iii) not to make or allow any public announcements or communications concerning the Information and (iv) to use reasonable endeavors to ensure that Information are protected against unauthorized access.

This document is not an advertisement and in no way constitutes a proposal to execute a contract, an offer or invitation to purchase, subscribe or sell for any securities and neither it or any part of it shall form the basis of or be relied upon in connection with any contract or commitment or investments decision whatsoever. The Company has not prepared and will not prepare any prospectus for the purpose of the initial public offering of securities. Any decision to purchase, subscribe or sell for securities will have to be made independently of this Presentation. Therefore, nothing in this Presentation shall create any binding obligation or liability on the Company and its affiliates and any of their advisors or representatives.

This Presentation does not constitute an offer to the public in Italy of financial products, as defined under article 1, paragraph 1, letter (t) of legislative decree no. 58 of 24 February 1998, as amended.

This Presentation is not for distribution in, nor does it constitute an offer of securities for sale in the United States of America, Canada, Australia, Japan or any jurisdiction where such distribution is unlawful, (as such term is defined in Regulation S under the United States Securities Act of 1933, as amended (the "Securities Act"). Neither this Presentation nor any copy of it may be taken or transmitted into the United States of America, its territories or possessions or to any US person. Any failure to comply with this restriction may constitute a violation of United States securities laws.

No representation or warranty, express or implied, is or will be given by the Company as to the accuracy, completeness or fairness of any information contained in these materials and, so far as is permitted by law and except in the case of fraud by the party concerned, no responsibility or liability whatsoever is accepted for the accuracy or sufficiency thereof or for errors, omissions or misstatements, negligent or otherwise, relating thereto. In particular, but without limitation, no representation or warranty, express or implied, is or will be given as to the achievement or reasonableness of, and no reliance may be placed for any purpose on the accuracy or completeness of, any estimates, targets, projections or forecasts and nothing in these materials should be relied upon as a promise or representation as to the future.

The information and opinions contained in this document are provided as at the date hereof and are subject to change without notice. The recipient will be solely responsible for conducting its own assessment of the information set out in the Presentation. Neither the Company and its affiliates, nor any of their advisors or representatives shall be obliged to furnish or to update any information or to correct any inaccuracies in any information. Neither the Company and its affiliates, nor any of its representatives as a result of the use of or reliance upon the information contained in this document.

Certain information contained in this Presentation may contain forward-looking statements which involve risks and uncertainties and are subject to change. In some cases, these forward-looking statements can be identified by the use of words such as "believe", "anticipate", "estimate", "target", "potential", "expect", "intend", "predict", "project", "could", "should", "may", "will", "plan", "aim", "seek" and similar expressions. The forecasts and forward-looking statements included in this document are necessarily based upon a number of assumptions and estimates that are inherently subject to significant business, operational, economic and competitive uncertainties and contingencies as well as assumptions with respect to future business decisions that are subject to change. By their nature, forward-looking statements involve known and unknown risks and uncertainties, because they relate to events, and depend on circumstances, that may or may not occur in the future. Furthermore, actual results may differ materially from those contained in any forward-looking statement due to a number of significant risks and future events which are outside of the Company's control and cannot be estimated in advance, such as the future economic environment and the actions of competitors and others involved on the market. These forward-looking statements are not guarantees of future performance and that its actual financial position, business strategy, plans and objectives of management for future operations may differ materially from those made in or suggested by the forward-looking statements contained in this Presentation. In addition, even if the Company's financial position, business strategy, plans and objectives of management for future operations are consistent with the forward-looking statements contained in this Presentation, those results or developments may not be indicative of results or developments in future periods. The Company expressly disclaims any obligation or undertaking to disseminate any updates or revision

By accepting this Presentation, you acknowledge and agree to be bound by the foregoing terms, conditions, limitations and restrictions.



Highlights



7 Regions*
2 Premium zones | 3 Tier IV DC –

Uptime Institute



130.1 M€ FY2023 Revenues +9.5% on FY2022



+200 top clients*
+1,800 midsize clients



50.8 M€ Adj. FY2023 Ebitda +20.3% on FY2022



18 branches* of which 9 abroad



15 successful acquisitions* since 2007



679 Employees*
453 in the D-A-CH zone (394 Germany, 59
Switzerland) and 226 in Italy



2017 listed on the Stock Market since 2019 in the Star segment

^{*}Including Econis, GEC and Michgehl & Partner acquired in 2024

Overview





WIIT Cloud Platform offering

Software as a Service

Application software

Platform as a Service

- Managed services, DR/BC, Cybersecurity
- Application Platform availability

Infrastructure as a Service

Datacenter, infrastructure tech, network

Standard Public Cloud

Infrastructure as a Service only

Customer Or System Integrators

IaaS Providers

Telco, Amazon, Msft Azure, Aruba, Claranet, Plus Server

Premium Hybrid Cloud for Critical Apps

PaaS and SaaS

WIIT

Digital Process Applications

WIIT

Managed Services, Cybersec, DR/BC

WIIT

Application platform availability

WIIT

Technology Layer (Tier IV + Tech Assets)

WIIT Peers

Virtustream
Secure24
Attenda
Tricore Solutions

Symmetry Oxya

Italy

Revenues 57.7 M€

44.3% of Group Revenues

EBITDA Adj.

26.3 M€ 51.7% of Group

EBITDA

45.5% EBITDA Margin

EBIT Adj.

12.7 M€

45.4% of Group EBIT **22%** EBIT

Margin



Adj.

54.6% of Group EBIT

21.1% EBIT Margin

FY2023 Key Figures by Country

BOARD OF DIRECTORS

Chairman Enrico Giacomelli ^{3,4}

Chief Executive OfficerAlessandro Cozzi

Executive Director Francesco Baroncelli

Executive DirectorEnrico Rampin

Executive DirectorChiara Grossi

Independent DirectorSantino Saguto

Independent DirectorNathalie Brazzelli ³

Independent Director *Emanuela Basso Petrino* ²

Independent DirectorAnnamaria di Ruscio ^{1,4}

BOARD OF STATUTORY AUDITORS

Chairman of the Board of Statutory Auditors

Vieri Chimenti

Statutory Auditor Paolo Ripamonti

Statutory Auditor Chiara Olliveri Siccardi

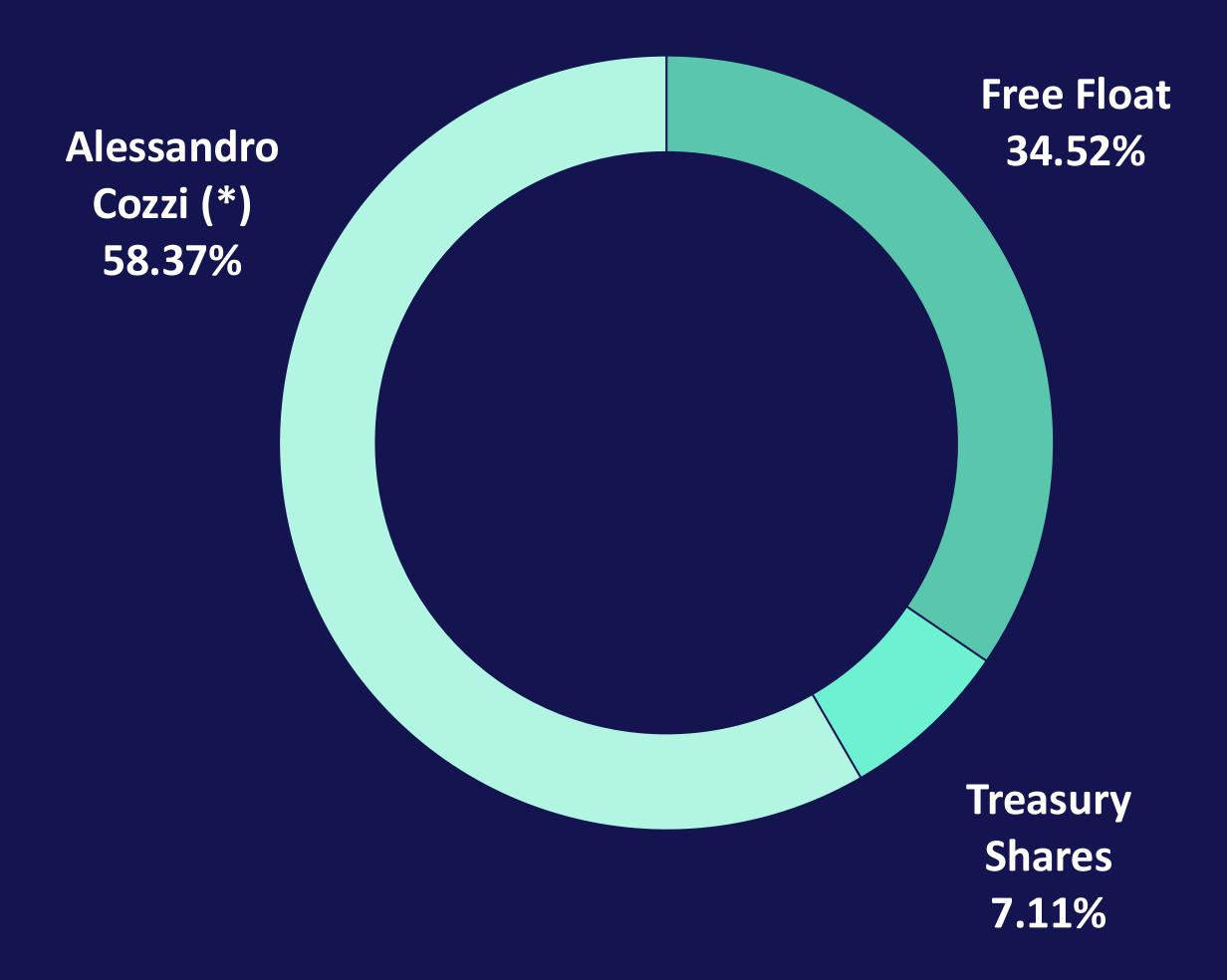
SUPERVISORY BODY

Chairman of the Supervisory BodyLuca Valdameri

INDEPENDENT AUDIT FIRMDeloitte & Touche S.p.A.

Corporate Governance

- (1) Chairman of Related Parties and Risks Committee
- (2) Chairman of Remuneration Committee
- (3) Member of Related Parties and Risks Committee
- (4) Member of Remuneration Committee



Shareholders' Structure

At February 28, 2025 No. Shares 28.020.660

WIIT at a glance

We strongly believe in technology as a turning point for a fast and sustainable growth of worldwide economy.

The IV industrial revolution can only be achieved through the overcoming of the outdated technological models that do not allow efficiency, safety, scalability, performance.



We support clients in their transformation from a traditional On-Premise IT to a Premium Cloud model.

We are focused and we are investing on the continuous development of the premium Cloud provider foundations: people, technologies, processes to guarantee the highest SLAs in the market.

Enable the Digital Shift

Market Analysis



Why Companies move to Cloud



Being global and digital is imperative.



Top 3 business fault causes

#1 Datacenter technology level

#2 Cyber security

#3 Human Error



Being global means global processes governance.



Governance and digital mean tech performance, data security and process reliability.

BUSINESS OPPORTUNITIES

- a. No more CAPEX in no core investments
- b. Scalability and flexibility
- c. Competences and experience



Competition in Business Critical Cloud

Entry/Exit barriers


TOP 3

Reasons to choose your Critical App Cloud provider

#1 References

#2 Migration experiences

#3 Assets/Competences/Certifications



Primary Cloud
entry barriers to
enter the Critical
App Cloud


TOP 3

Reasons to change your Critical App Cloud provider

#1 Service quality

#2 Provider Financial health

#3 Price



Business-stop risk due to migration is the primary Client exit barrier

Government Initiatives in Europe for Data Sovereignty



GDPR introduced – EU regulation on privacy and data protection



Primarily affects data collection obligation



Launch of Gaia-X

Launch of Gaia-X

Suropean data
sovereign Cloud Stack





Significant revision of BSI C5 criteria catalogue

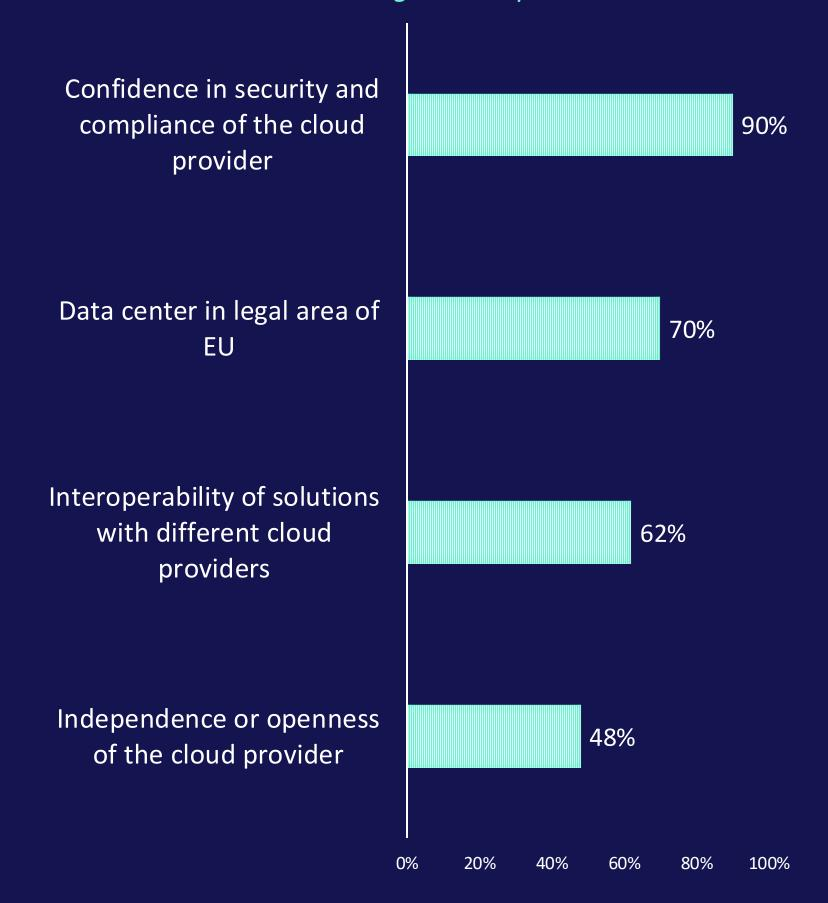


Setting the minimum requirements for secure cloud computing

Source: Company Information, OC&C analysis, KPMG / Bitkom Cloud Monitor 2022

Data Sovereignty is a Must-Have Purchasing criteria

% of companies that see the following criteria as must-have when choosing a cloud provider



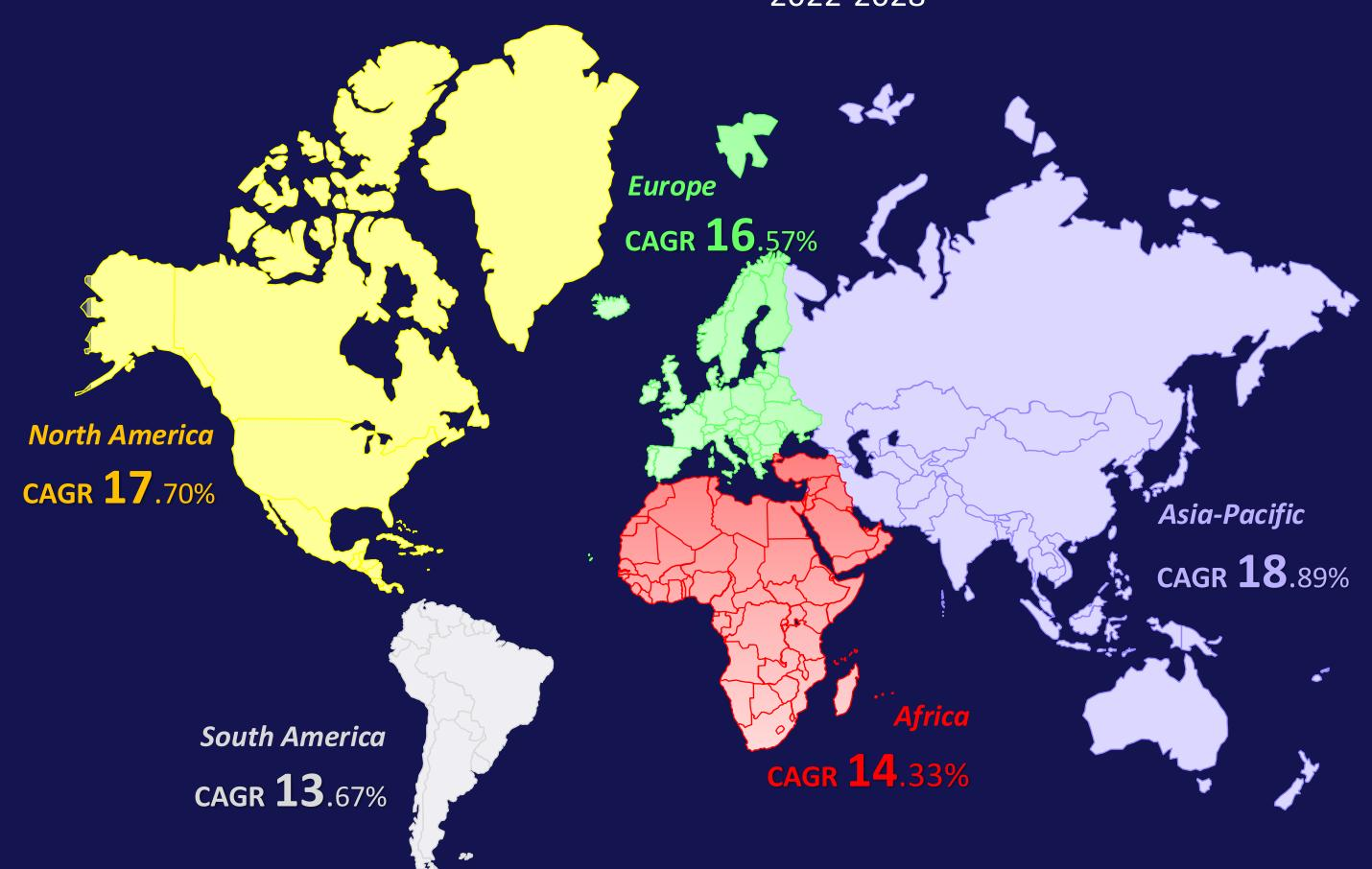


Allow federal law enforcement to request data from US companies regardless of whether the data are stored in the U.S. or on foreign soil

EU GDPR protects Customers for Enforced Data Transfers

Worldwide Cloud Market Size

Total annual addressable market by region 2022-2028

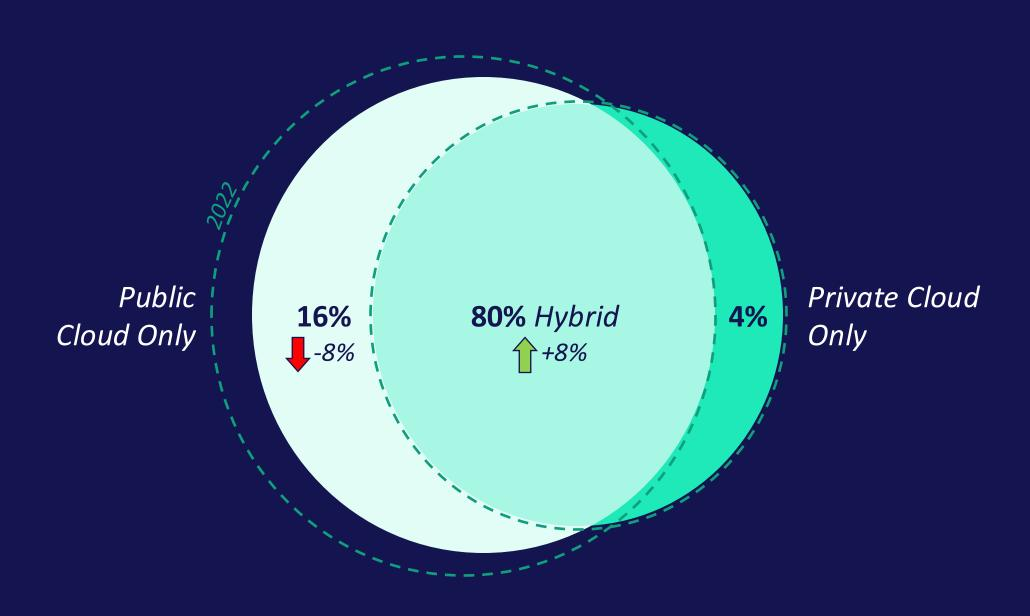


Revenue in the **Infrastructure as a Service** market projection 2024:

G20*	176. 90 B\$
USA	82 .50 B\$
EU27	23. 25 B\$
DE	5. 07 B\$
UK	3. 59 B\$
FR	3. 11 B\$
IT	2. 91 B\$
СН	2. 02 B\$

^{*}G20 includes U.S., UK, Argentina, Australia, Brazil, Canada, China, France, Germany, India, Indonesia, Italy, Japan, Mexico, Russia, Saudi Arabia, South Africa, South Korea, Turkey,

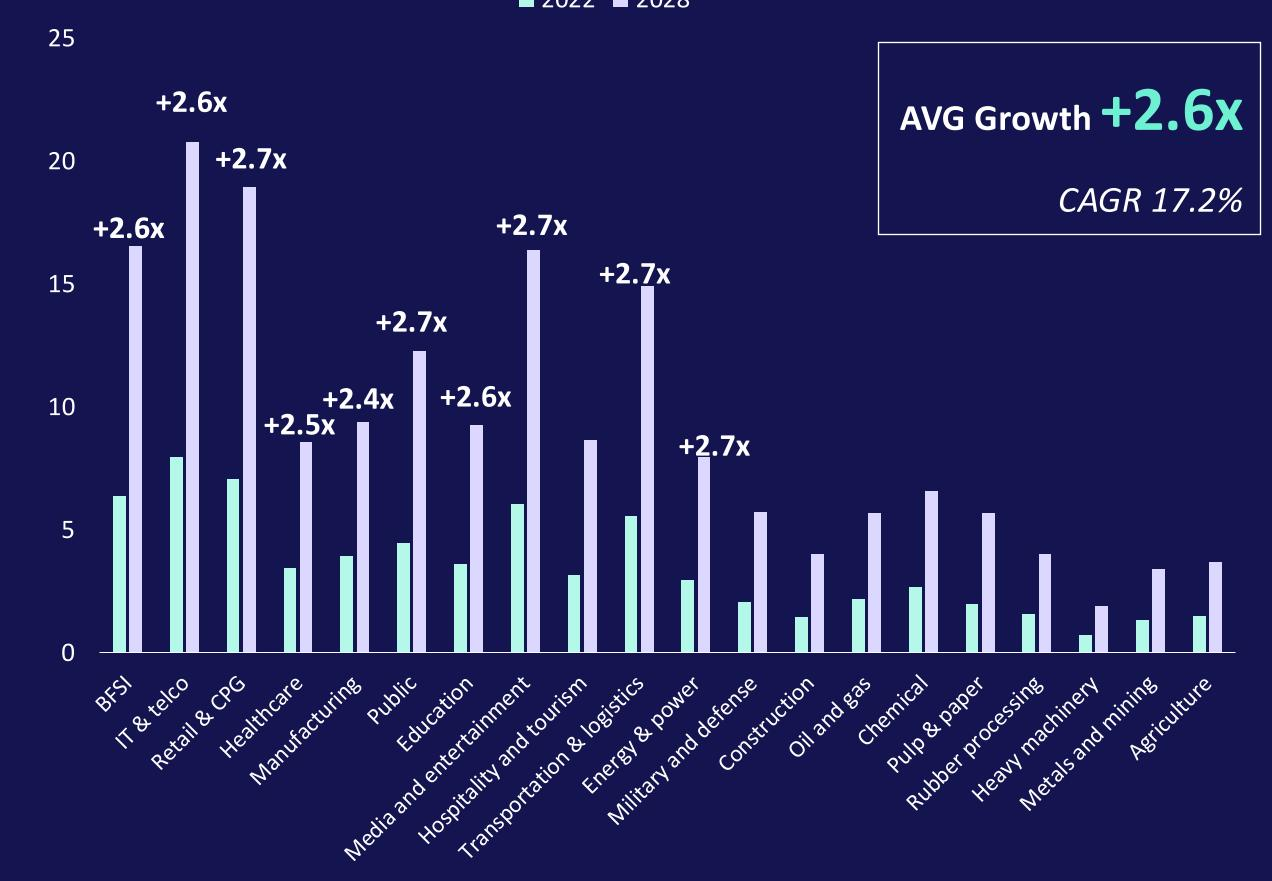
Cloud adoption



Growth trend 2022-2028

Cloud market analysis by industry vertical (\$B)

■ 2022 ■ 2028



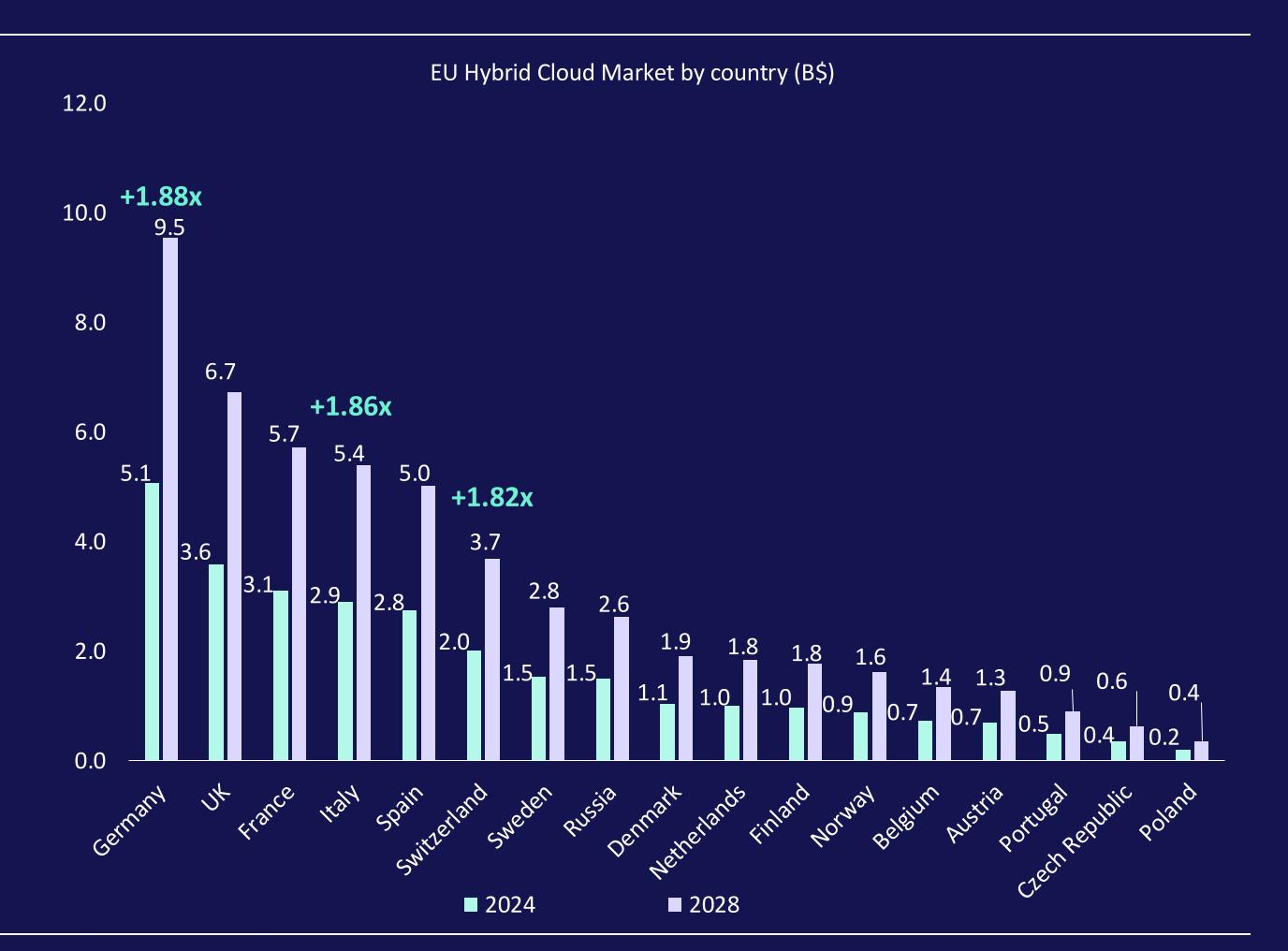
Source: 2022+2023 State of the Cloud Report from Flexera

Source: Harness Global Hybrid Cloud Market Analysis: 2022-2028

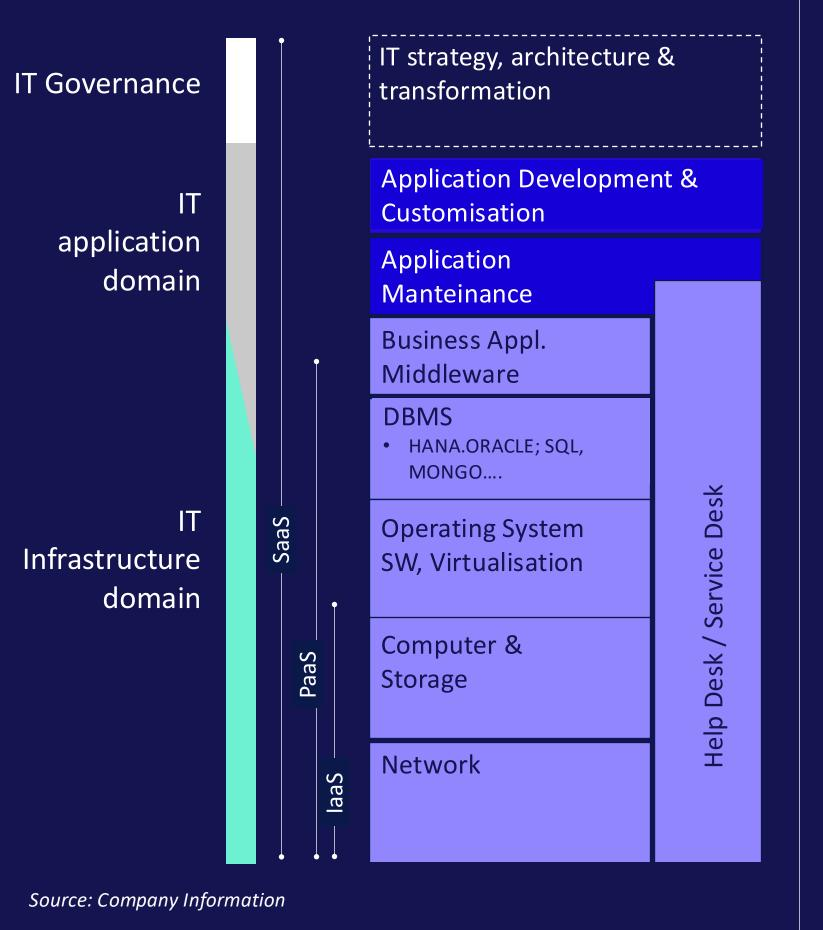
Germany is the biggest and the fastest growing country in Europe

Country	2024	2025	2026	2027	2028	CAGR	
Country							
Germany	5.07	5.94	6.96	8.15	9.55	17.14%	
UK	3.59	4.20	4.92	5.75	6.73	17.02%	
France	3.11	3.62	4.22	4.92	5.73	16.49%	
Italy	2.91	3.40	3.97	4.63	5.40	16.73%	
Spain	2.75	3.20	3.72	72 4.32 5.02		16.24%	
Switzerland	2.02	2.35	2.73	3.17	3.68	16.22%	
Sweden	1.54	1.79	2.08	2.41	2.81	16.18%	
Russia	1.51	1.73	1.99	2.29	2.63	14.86%	
Denmark	1.05	1.22	1.41	1.64	1.91	16.08%	
Netherlands	1.01	1.17	1.36	1.59	1.84	16.24%	
Finland	0.98	1.14	1.32	1.53	1.78	16.11%	
Norway	0.89	1.03	1.20	1.40	1.62	16.17%	
Belgium	0.74	0.86	1.00	1.16	1.35	16.23%	
Austria	0.70	0.81	0.94	1.10	1.28	16.19%	
Portugal	0.50	0.58	0.67	0.78	0.90	15.83%	
Czech Republic	0.35	0.41	0.47	0.55	0.63	16.05%	
Poland	0.20	0.23	0.27	0.31	0.36	16.22%	
Others	3.38	3.97	4.65	5.46	6.41	17.34%	
Total	32.30	37.65	43.89	51.16	59.64	16.57%	

Source: WIIT Analisys of Harness Global Hybrid Cloud Market Analysis: 2022-2028 and Statista IaaS Market as of 18-02-2024



Competitors' landscape by Business Model



System Integrators have a different structure as PaaS is only a a part of their offer




WIIT core competition

area

Players focusing in business-critical applications (e.g. SAP)

Business critical



Players offering mainly services for NON-critical applications (web hosting)



System Integrators have a different structure as PaaS is only a a part of their offer



WIIT core competition

area

Players focusing in business-critical applications (e.g. SAP)

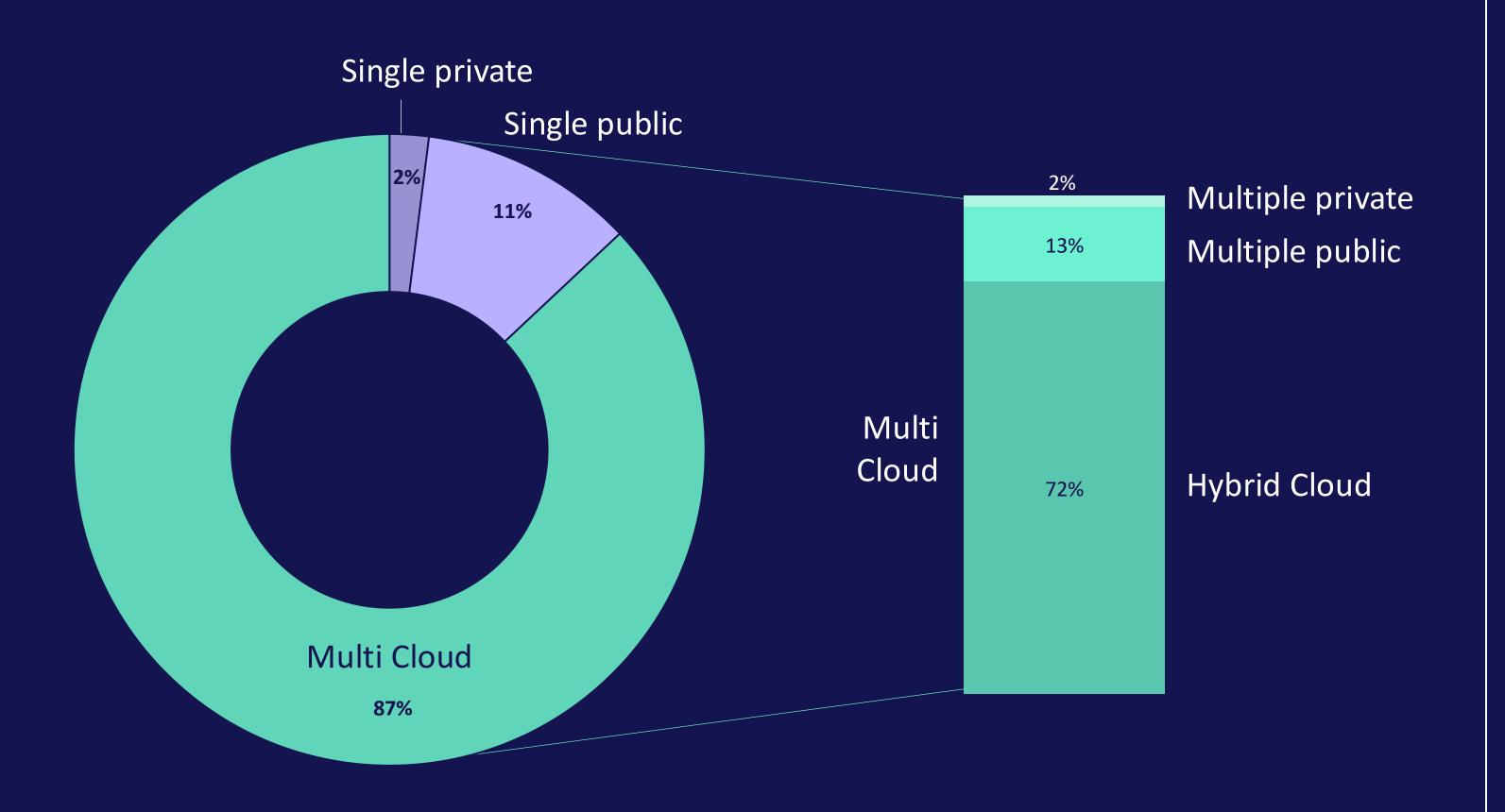


Players offering mainly services for NON-critical applications (web hosting)









Cloud Strategy adoption 2023

Source: 2023 State of the Cloud Report from Flexera – 750 respondents

Value Proposition





Why complementary?



PRIVATE CLOUD

Single or multiple clients

On-premises or off-premises

Managed Services

Fully Customizable

Guaranteed SLA

Highest Security standards (up to Tier IV)

Fully customizable Tech Performances

Shared or fully private network

PUBLIC CLOUD

Multiple clients

Off-premises

No Managed Services

Limited Customizations

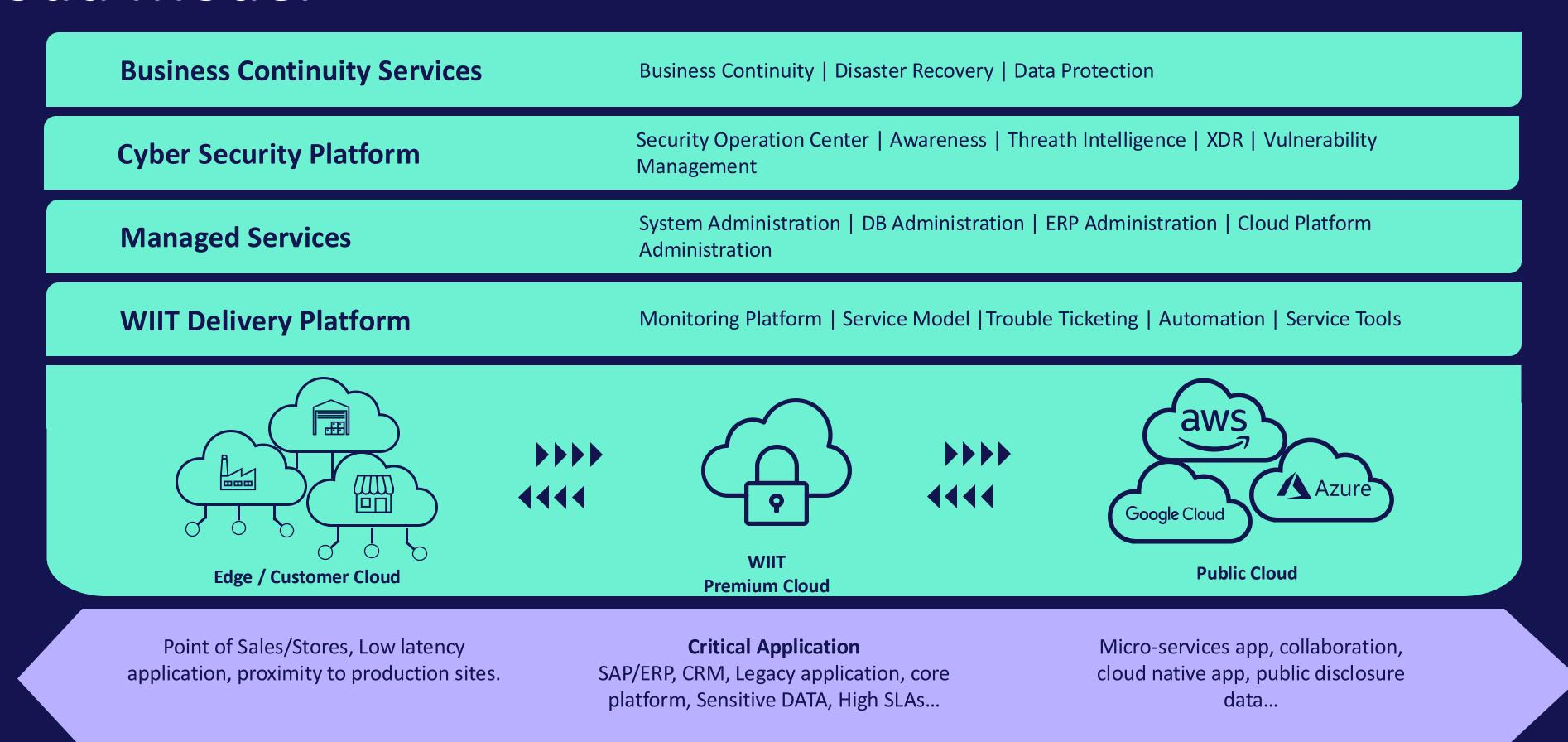
Target SLA

Low Security standards (No Tier IV)

Standard Tech Performances

Shared network

Multicloud Model



Proximity to Plants to grant low latency, point of sales

High and guaranteed service levels, business continuity, information security, personalization, integration, scalability, flexibility

Needs: multiple users, less confidential information, local data compliance, geographical localization

Why multi cloud management matters

+130 different apps

is the average number of apps running in mid-large companies (+2,000 employees)

Source: Wall Street Journal Employees Are Accessing More and More Business Apps, OKTA Study Finds 2019

+150 managed by WIIT



WIIT

Managed Services, Cybersec, DR/BC

WIIT

Application platform availability

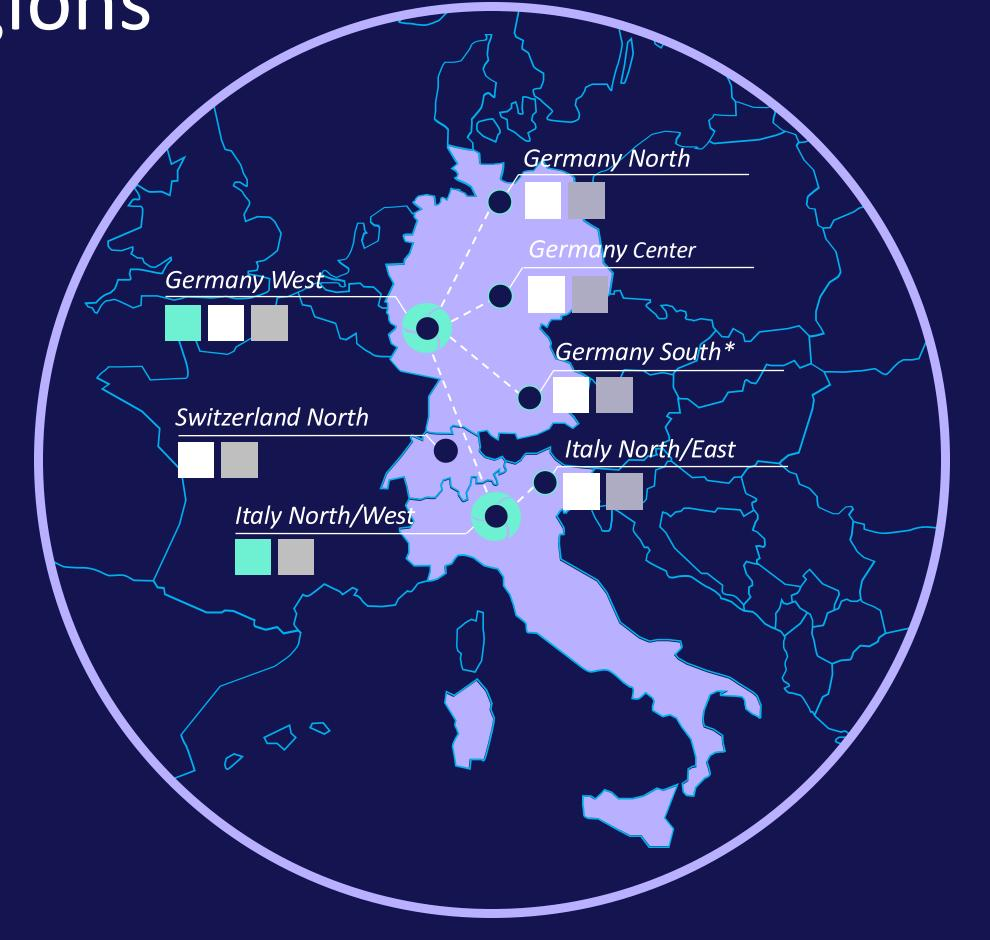
WIIT

Technology Layer (Tier IV + Tech Assets)

WIIT PREMIUM CLOUD

PaaS

The secure cloud paradigm in 7 regions



	STANDARD Zone	PREMIUM Zone	DI Zor
SECURED BY DESIGN Standard Security Layer			
HIGHLY AVAILABLE Redundant technology			
SCALABLE Resources available on-demand to scale-out services			
HYBRID Fully connected to hyperscalers			
HIGHLY RELIABLE Tier IV and very high-end infrastructure			
MANAGED Availability of H24 managed services			
PREMIUM SECURITY Cybersecurity Services managed by WIIT			
BUSINESS CONTINUITY RPO and RTO Guaranteed			
BACKUP OFFSITE SECURED Ransomware proof Backup			

*BSI Compliant

Source: Uptime Institute Website – Tier Certification of Constructed Facility – March 2018

Tier IV datacenter for business-critical applications

	TIER Datacenter Class	Site infrastructure Definition	Components IT capacity to support load	Distribution Path	Maintenance w/o service downtime	Fault tolerant = w/o manual intervention	Compart mentation = all components are separated and duplicated	Continuous Cooling	Avg. Availability per year	Fault probability in 5 yrs (2)	Fault probability in 10 yrs (2)
WIIT THE PREMIUM CLOUD	2 x 4 Large Enterprise Corp.	2 x Fault tolerant	4N+2 Fully Redundant	Quadruple Active-Active					99.99999975%	0.0003%	0.0005%
	4 Enterprise Corporations	Fault tolerant	2N+1 Fully Redundant	Double Active-Active					99.995%	4.9%	9.6%
	3 Large Business	Concurrently maintainable	N+1 Fault Tolerant	One Active One Standby					99.982%	28.0%	48.2%
	2 Medium Size Business	Redundant	N+1	single					99.75%	90.6%	99.1%
	1 Small Business	Basic	N	single					99.67%	95.0%	99.8%
	*Management calculation	n									

An integrated Hybrid Cloud and Cyber Security model



Cyber Security Platform

+34% Coverage

Average increase of Wiit Security Index in our clients after CS platform adoption

SAP Outsourcing Services



6/6

The only provider in the world with all the 6 certification classes on SAP Outsourcing Operations

Data Resilience



9.9999%

Resilience

All the critical production systems are hosted in EMC VMAX storage that guarantees the maximum resiliency currently available

Eco-Sustainability



100% Green

Renewable and certified energy purchased in Italy. WIIT's commitment is to CO2 emissions from its activities

Hybrid Cloud Platform



100%
Public Hybrid

An integrated Hybrid Cloud supply chain for Cloud governance and workloads management worldwide level **Tier IV Availability**



99.995% Availability

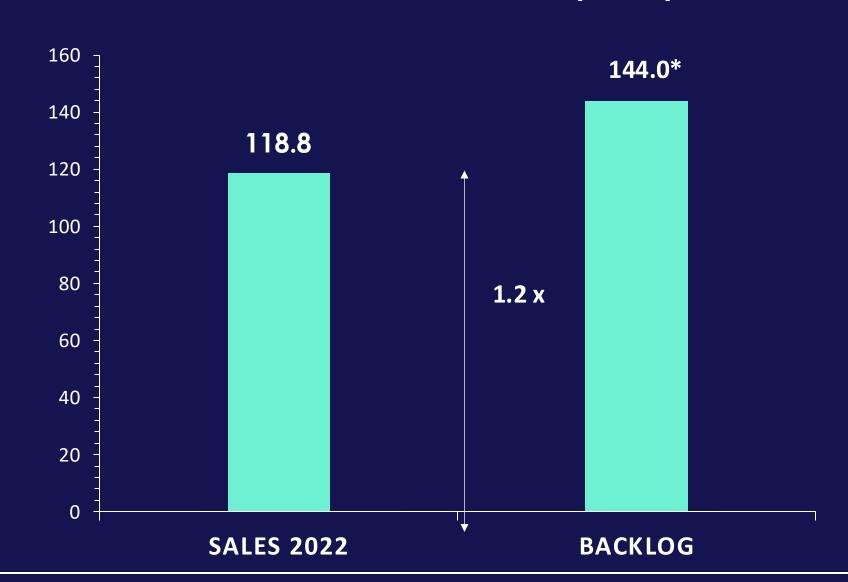
Resiliency level of Datacenter still is the first cause of potential business fault risk

WIIT SERVICE PLATFORM

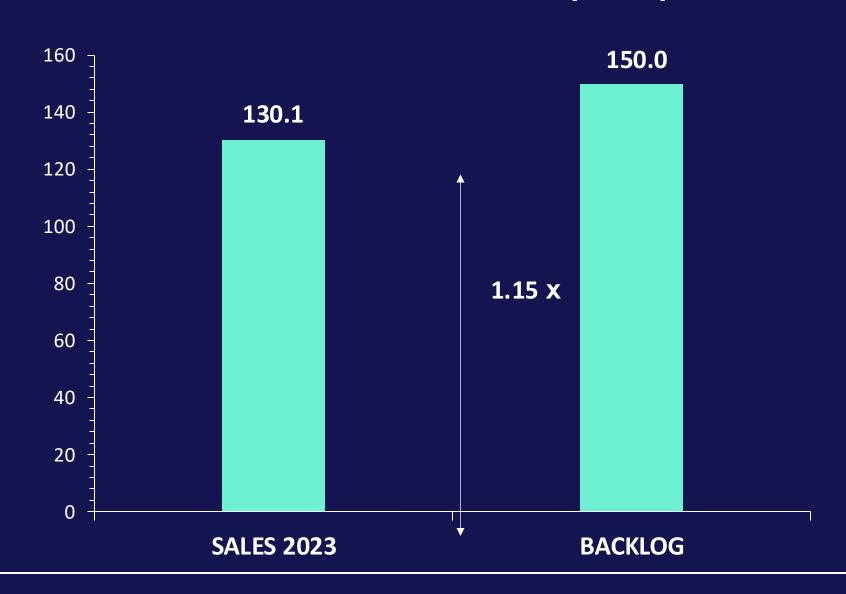
Granting a high Visibility of Business

- 5 years average contract period
- 150.0 €M Backlog (+4.2%) → **1.15 times 2023 sales**
- High penalties for early termination
- *2023 backlog not including Global Acces acquired in January 2023

BACKLOG AS AT 1st JAN 2023 (€mn)



BACKLOG AS AT 1st JAN 2024 (€mn)



What's next?



After a successful acquisition and integration of ERP tech in Italy, Germany continues to represent a key area for organic and M&A growth



Milestones on WIIT's path for Future Growth



Expansion in Europe

Priority on countries with market potential and country cloud-readiness for critical apps



Expansion and consolidation in Germany the first priority to support Cloud4Europe project

2 Italian market consolidation

Continue cloud market consolidation in Italy achieving upselling of WIIT services in a new customer set and industrial synergies

Leadership in Italy on Business Critical Apps

Continue organic growth on SAP and other business critical apps

Our M&A Journey

GEC

Cloud & Edge BU

Acquired by WIIT AG from the Friedhelm Loh Group, the business unit of German Edge Cloud GmbH allows the WIIT Group to expand into the German market in the Frankfurt area, building on a portfolio of more than 40 highly loyal customers

Adelante

Presence in Tuscany (Luxury district). 70% potential synergies achieved. Upselling WIIT Biz critical services on existing customers in progress. Expansion of service portfolio

Etæria & Ædera

Strong presence in Piedmont and Boreus, a hybrid Cloud provider Emilia-Romagna. Indirect Channel footpring. Proprietary SaaS technological platform to integrate with asset already owned by WIIT

R42 GmbH

Acquired by WIIT, R42 controls for mission critical apps with two data centers in Stralsund and Gecko, a mission critical DevOps provider holding in Rostock

2021

Lansol

Managed Hybrid Cloud provider with proprietary data centers in Limburgerhof and focus on PaaS services

Michgehl & Partner

German cloud provider of choice for the legal sector, thanks to a dedicated web platform offering a data centre and a range of cloud services enhanced by specialised consulting and training,



Visiant

Acquisition of Private Cloud

datacenters (2) of Visiant with

a long term partnership.

Strong synergies achieved (DC

shutdown+migration in WIIT

facilities)

2019

2018



Matika

Presence in Veneto (Manufacturing district). Very good upselling potential on Matika customer base and expansion of service portfolio

2020

myLoc

Düsseldorf-based, develops Colocation, Private&Public Cloud and Managed hosting services. Strong regional market

position in mid-west Germany.

Mivitec GmbH

Acquired by myLoc, Mivitec is a managed services provider (MSP) holding three data centers. It is based in Munich and operates mainly in Bavaria



2022

ERPTech

Leading Italian company in IT outsourcing services of SAP systems, of which it holds 4 certifications



Global Access

2023



2024

Econis

GLOBAL is active in private Econis based in Dietikon by Zurich is cloud and managed active in private cloud and managed services since 1996 with a services with an important customer customer base of "digital" base in Banking, Healthcare and players" in Munich area Manufacturing mainly in the German

Swiss corner.



M&A Strategy: Europe is our home

Profile

- I. Cloud players with a **business model comparable** to WIIT and multiannual contracts schemes
- II. IT players which can be considered part of the current WIIT Value Chain (for instance Datacenter, Cloud IaaS), have a client base suitable to an up-selling strategy and possibly multiannual contracts
- III. Strong tech capabilities to facilitate growth of talents (HR) and value added services

EUROPE (DE, CH, UK, ITA, FR, NORDICS)





GEC, deal at a glance



Highlights

WIIT, through its 100% owned subsidiary WIIT AG, acquires the Edge & Cloud business from German Edge Cloud GmbH & Co. KG, a Friedhelm Loh Group subsidiary and continues its expansion in Germany

The transaction is worth approximately Euro 6.5 million, including earn-outs, corresponding to an implicit multiple of 3.6 after expected yearly synergies of 3M euro



Private Cloud and EDGE Computing in Frankfurt

9M€ ARR 2023 Revenues 100% Recurring revenues 40 loyal customers 66 highly skilled tech and sales employees 3M EBITDA after synergies M&A

GEC

REASONS WHY

EXPANSION/ CONSOLIDATION IN GERMANY	This acquisition constitutes an opportunity of further consolidation of the German market on all the possible dimensions: from revenues and profitability to human skills and geographical positioning in a very reach district in terms of opportunities			
BUSINESS MODEL / GO TO MARKET	This unit is perfectly in line with WIIT model and it strengthen, in particular, our Private and Edge Cloud capabilities			
VERY ACTRACTIVE MULTPLE	The multiple used for EV calculation is very attractive in every possible scenario. Depending by the 2024 results it can vary from 3,6 to a maximum of 4,5 x EBITDA			
COST SYNERGIES	Strong synergies expected also in this acquisition = 3M per year			

STRUCTURE & FINANCING



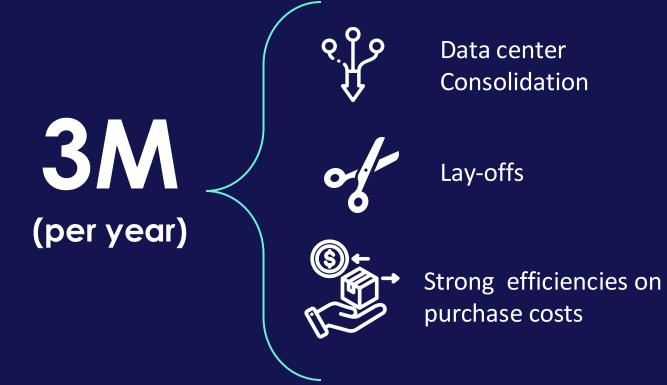
The deal has been paid using the Company liquidity



WIIT will acquire 100% of the company trough the 100% owned WIIT AG

SINERGIES

COST SINERGIES



OTHER SINERGIES



Cyber & Cloud native Skills



WIIT AG Team

German presence

KEY FIGURES



2023A: Revenues 9,2 M€



66 employees



Frankfurt



100% Recurring Revenues

ECONIS, deal at a glance



Highlights

Econis AG, a Zurich-based company, is a Managed Services Provider that provides design, implementation and management services of Private Cloud infrastructures for the worlds of Banking, Health Care and Manufacturing in the German-speaking part of Switzerland.



Zurich



65% recurring revenues



81 Employees



29.6 M CHF Revenues
2 M CHF EBITDA ADJ
Net Cash amounting to approximately
CHF 0.75 million



Open up a new market in German Switzerland Focus on Managed Services Cost synergies

REASONS WHY

EXPANSION/ CONSOLIDATION IN SWITZERLAND	This acquisition constitutes an opportunity to open up a new market, German Switzerland, which is highly synergetic and promising in terms of both organic and external growth opportunities, at an extremely low overall cost and with limited risks
BUSINESS MODEL / GO TO MARKET	Acquisition of a portfolio of around 50 customers and landing in the new Swiss market, ranking to6 6 in Europe
VERY ACTRACTIVE MULTPLE	The total cost for the acquisition was around 1,5M. In 2024 Q3 will be executed a 2,5M CHF increase to boost the growth
COST SYNERGIES	Strong synergies expected also in this acquisition = 4M per year

STRUCTURE & FINANCING



The deal has been paid using the Company liquidity



WIIT will acquire 100% of the company directly

SINERGIES

COST SINERGIES





Lav-offs



Efficiencies on purchase costs & external suppliers

OTHER SINERGIES



Banking and healtcare expertise



Swiss presence

KEY FIGURES



2023A:

Revenues 29,6 M CHF Ebitda 2 M CHF excluding synergies



81 employees



Zurich



65% Recurring Revenues

Michgehl & Partner, deal at a glance

Highlights

Michgehl & Partner has been operating on the German market for over 25 years as a specialised IT player for law firms.

Established as a consulting and software provider, today it is the cloud provider of choice for the legal sector, thanks to a dedicated web platform offering a data centre and a range of cloud services designed exclusively for law firms.



Nordwalde (DE)



More than 90% of recurring revenues



31 Employees



4.5 M€ Revenues 2024E 800K€ EBITDA 2024E



Expand the offer dedicated to professional firms
Strengthens the indirect channel Generate Euro 1.0 million in cost synergies



REASONS WHY

EXPANSION/ CONSOLIDATION IN GERMANY	This acquisition allows us to expand our offer dedicated to professional firms, improving our positioning in solutions for the legal sector. In addition, it also strengthens the Group's relationships with leading specialised software providers in Germany and the internal team dedicated to indirect channel management
BUSINESS MODEL / GO TO MARKET	This unit is perfectly in line with WIIT model and it expand its portfolio with more than 300 law firms with between 5 and 50 employee
VERY ACTRACTIVE MULTPLE	This agreement implies an estimated EBITDA multiple for 2024 of less than 7 times, before assumed synergies.
COST SYNERGIES	Strong synergies expected also in this acquisition = 1M per year

STRUCTURE & FINANCING



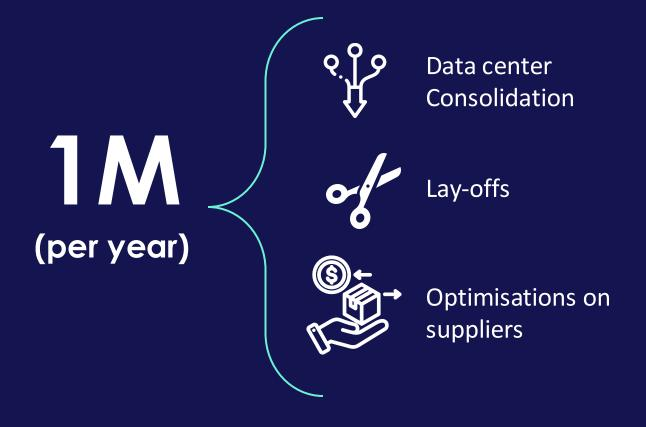
The deal has been paid using the Company liquidity



WIIT will acquire 100% of the company trough the 100% owned WIIT AG

SINERGIES

COST SINERGIES



OTHER SINERGIES



Law firm expertise



WIIT AG Team

German presence

KEY FIGURES



2024E: Revenues 4,5 M€ Ebitda 0,8 M€ excluding synergies



31 employees



Nordwalde



Mainly Recurring Revenues

Financial 9M 2024 Results

+19.7%

Revenues Adjusted

115.2 M€ vs 96.2 M€ in 9M 2023

+12.9%

Ebitda Adjusted

42.6 M€ vs 37.7 M€ in 9M 2023 EBITDA margin Adj. of 37% (Like for like margin of 41.6%)

+7.2%

Ebit Adjusted

22.5 M€ vs 21.0 M€ in 9M 2023 Ebit margin Adj. of 19.6% (Like for like margin of 23%)

+4.6%

Net Profit Adjusted

12.2 M€ vs 11.6 M€ in 9M 2023

+50.2%

Net Profit Reported

10.2 M€ vs 6.8 M€ in 9M 2023

161.2 M€

Net debt Adjusted (excluding IFRS16 and including the treasury shares value at September 30, 2024)

154.2 M€ at December 31, 2023

Financial Highlights

9M 2024 vs 9M 2023

Key Figures by Country

	Italy	Germany	Swiss*
REVENUES Adj.	44.4 M€ 38.5% of Group Revenues	61.7 M€ 53.6% of Group Revenues	9.0 M€ 7.9% of Group Revenues
EBITDA Adj.	20.5 M€ 48.0% Group EBITDA 46.1% EBITDA Margin	21.8 M€ 51.2% Group EBITDA 35.4% EBITDA Margin	0.3 M€0.8% of Group EBITDA3.6% EBITDA Margin
EBIT Adj.	9.0 M€ 39.7% of Group EBIT 20.2% EBIT Margin	14.4 M€ 63.9% of Group EBIT 23.2% EBIT Margin	-0.8 M€ -3.7% of Group EBIT -9.1% EBIT Margin

+19.7%

Revenues Adjusted*

115.2M€ vs 96.2 M€ in 9M 2023

- Increase driven by organic growth, guided by the development of higher value-added services, cross-selling to customers of the new acquired companies, the entry of new customers and the consolidation of the newly acquired Companies;
- Organic growth +6.1%:
 - > Italy +4.8% (Core Revenues +5.2%) vs 9M 2023
 - Germany +7.6% (Core Revenues +7.3%) vs 9M 2023
- Contribution of newly acquired Companies:
 - > Edge & Cloud Revenues at 4.4 M€ (100% Core), consolidated from April 1, 2024
 - Econis AG Revenues at 9.0 M€ (77% Core), consolidated from May 1, 2024

Financial Highlights

9M 2024 vs 9M 2023

^{*}The Adjustment at Revenues level at 30 September 2024 refers to 1.8 M€ related to the negative goodwill component (bargain purchase) obtained from the difference between the price paid for the acquisition of Econis, and the value of the acquired company's assets, which is lower than the price paid.

Revenues breakdown 9M 2024

Interest of many customers and prospects in our fully managed, secure and premium region-based Cloud Native offering, leveraging on Tier IV data center

• Continued development of the Commercial Pipeline in Italy and Germany in the Manufacturing, Digital Media, ISV and CPG sectors where the Group is increasing its own market share to support future development

ARR

Core
Revenues
+ 19.7%

Group 86.5%:
Italy 84.0%
Germany 99.0%
Swiss 68.0%

Group 99.1 M€:
Italy 43.3 M€
Germany 48.9 M€
Swiss 6.9 M€

+12.9%

Ebitda Adjusted*

42.6 M€ vs 37.7 M€ in 9M 2023 EBITDA margin Adj. of 37.0% (41.6% Like for Like) in 9M 2024

- Focus on Cloud, optimized processes and operating services organization on organic base;
- Adjusted Operating Costs of approximately 37.3 M€ show an increase of 5.5 M€ mainly attributable to the consolidation of the companies acquired in Germany and Swiss, only partially offset by the cost synergies from the mergers in Italy and Germany. The effect of the cost synergies related to the new acquisitions will be reflected in the numbers in the next 12 months
- Adjusted Personnel Costs of approximately 34.8 M€ show an increase of 9.7 M€; this change is almost entirely attributable to the impact of new acquisitions and, to a lesser extent, to investments in the corporate and commercial structure supporting business development
- EBITDA Margin Adj. at 37.0% (Margin like for like at 41.6% vs 39.2% in 9M 2023):
 - > Italy 46.1% (43.0% in 9M 2023) progressively improving Q/Q margin (47.34% in Q3 2024)
 - Germany 35.4%, WIIT AG exc. Gecko 37.3%, Germany like for like of 38.1% of which WIIT AG exc. Gecko 41% (respectively 33.8% in 9M2023 and 36.4% in 9M 2023).

Financial Highlights

9M 2024 vs 9M 2023

^{*} The Adjustment refers to the costs related to stock option and stock grant plans for 0.6 M€, to the M&A transactions for 0.5 M€, to personnel reorganisation for 0.23 M€ and to the bargain purchase effect of 1.8 M€ due to the acquisition of Econis AG.

Ebit Adjusted*

+7.2%

22.5 M€ vs 21.0 M€ in 9M 2023 EBIT margin Adj. of 19.6% EBIT margin Adj. like for like of 23% (EBIT margin Adj. of 21.9% in 9M 2023)

+4.6%

Net Profit Adjusted**

12.2 M€ vs 11.6 M€ in 9M 2023

+50.2%

Net Profit Reported

10.2 M€ vs 6.8 M€ in 9M 2023

Financial Highlights

9M 2024 vs 9M 2023

^{*} The Adjustment refers to the Purchase Price Allocation of the acquisition for 3.6 M€ and it includes the variations for EBITDA Adjustment too.

^{**} The Adjustment includes the fiscal effect of the already described normalization at EBITDA and EBIT level

215.3 M€

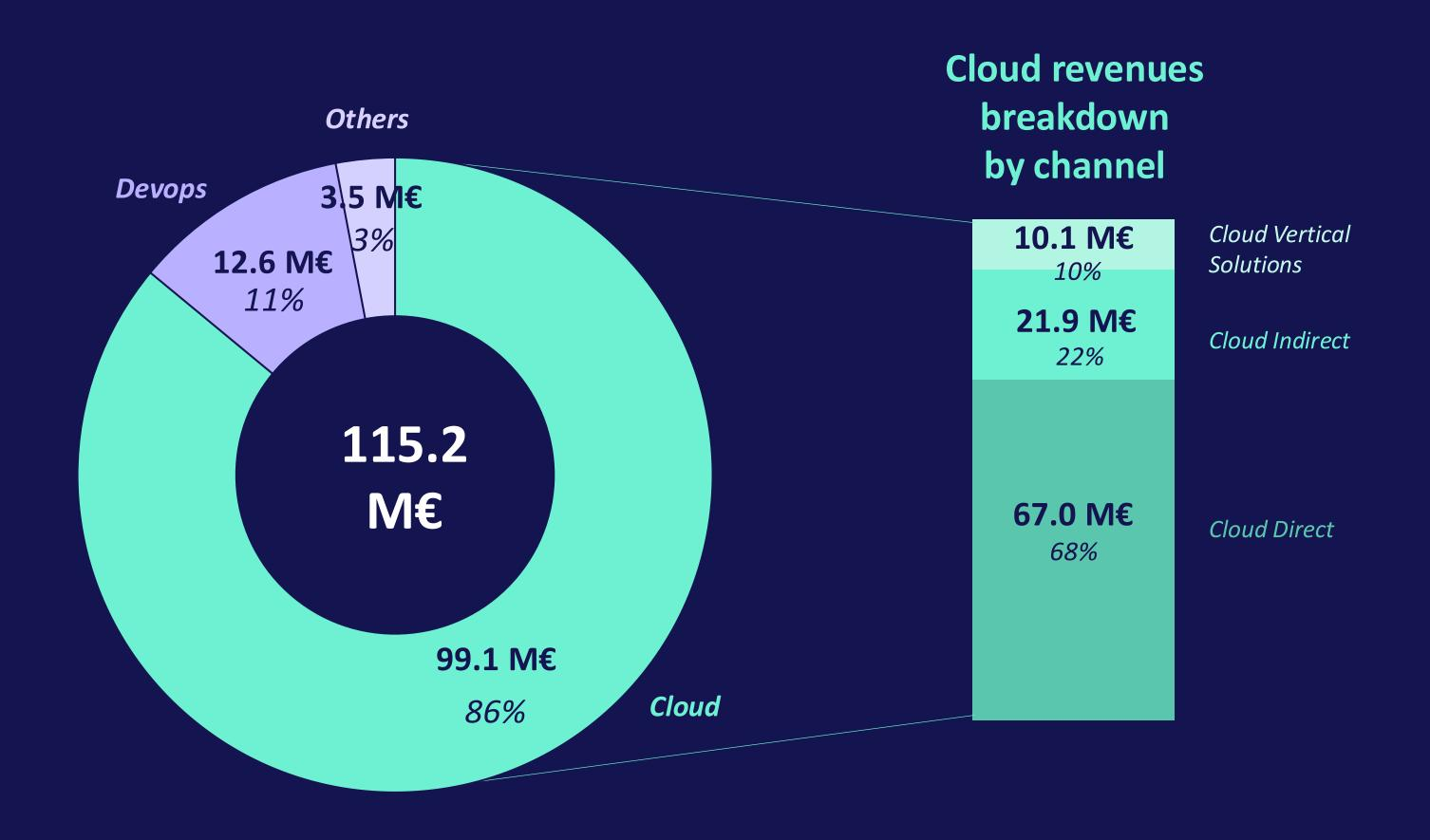
Net debt

(including IFRS16 and excluding the treasury shares value at September 30, 2024 (202.2 M€ as at December 31, 2023)

- Operating cash flow generation of 27.2 M€
- The price paid for the acquisitions of Edge&Cloud in Germany in April and Econis in Switzerland;
- The purchase of treasury shares for 0.7 M€;
- CAPEX of approximately 22.8 M€ for IT infrastructure related to new contracts signed during the year in both Italy and abroad, particularly a five-year contract renewal for approximately 3.5 M€, concentrated in the first quarter including the investments in rights of use amounting to approximately 12.7 M€ (IFRS16 leasing fees, rental fees, and vehicles);
- Dividends paid totaling 7.8 M€.

Financial Highlights

9M 2024 vs FY 2023

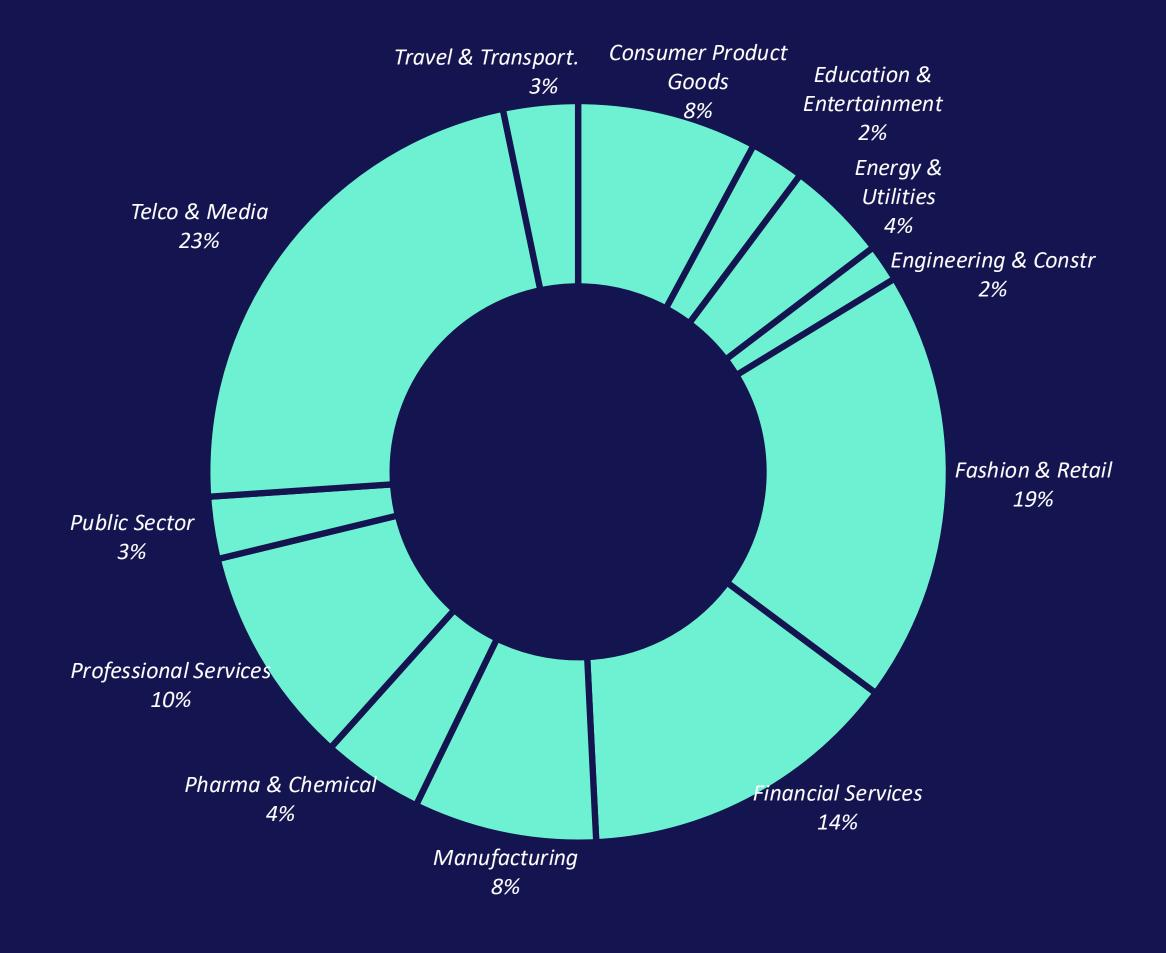


Revenues Breakdown 9M 2024

By Services

Corporate Presentation

Cloud Direct — Top Accounts



Revenues Breakdown 9M 2024


By Industry



Cloud Direct Top Accounts

TOP 1

4%



TOP 20

24%

TOP 50

36%

AS PERCENTAGE OF TOTAL 9M REVENUES

580

Number of Clients

213

Top Account

301 K€

Top Account

Avg. 9M revenues

1.95 M€

Top 10
Avg. 9M revenues



Group Annual Economic Results 2018-2026E

(Y24 - Y25 and Y26 Estimate by Analysts Consensus)





Buy recommendations

	Target Price
Intesa Sanpaolo	26.7 €
BNP Exane	23-31 €
Berenberg	23 €
Intermonte	28.0 €
MidCap	24.1 €

Neutral recommendation

	Target Price
Equita	24.0 €
Mediobanca	23.0 €

EBITDA Adj (M€) and MARGIN %



NET PROFIT Adj * (M€) and MARGIN %



⁽E) Average of Analysts Consensus for 2024-26 (source: Intesa Sanpaolo, Equita and Intermonte SIM, Mediobanca, Exane BNP, MidCap November 2024 and Berenberg February 2025) (*) 2019 and 2020 Adj. Net Profit exclude the Patent Box benefit.

WIIT €150m Senior Unsecured Bond

Key Terms of the Bond (1/2)

Issuer	WIIT S.p.A.
Ranking	Senior Unsecured
Amount	€150m
Use of Proceeds	Support the external growth strategy / Refinancing of existing debt / General corporate purposes
Rating	Unrated
Maturity	5 years, 7 th October 2026
Coupon	2.375% annual payment in arrear on 7 th October each year
Issue Price	100% of the nominal value
Covenants	 The Group can incur any additional Indebtedness as long as the Consolidated Net Leverage Ratio* is lower than: 4:1 at 31st December each year (Current ratio) 5:1 at 31st December each year (Spike in case of M&A with EV > €50m)
Listing and Placement	MOT of Borsa Italiana and Regulated Market of Euronext Dublin
Denomination	€1,000

^{*} Means, for any Relevant Period, the ratio of the Net Consolidated Financial Position of Operations of the Group for such period to the Consolidated Adjusted EBITDA of the Group for such period

Key Terms of the Bond (2/2)


Early Redemption	The Issuer may, at any time on or after 7 th October 2023 redeem the outstanding Notes in whole or in part at the following redemption prices (expressed as a percentage of the principal amount of the Notes on the date fixed for redemption), plus accrued and unpaid interest to the relevant redemption date:
	• From the 7 th October 2023 to 6 th October 2024: principal amount of the Notes outstanding on the date fixed for redemption plus 50% of the Rate of Interest
	 From the 7th October 2024 to 6th October 2025: principal amount of the Notes outstanding on the date fixed for redemption plus 25% of the Rate of Interest
	 From the 7th October 2025 to 6th October 2026: principal amount of the Notes outstanding on the date fixed for redemption
Events of Default	Non-payment, Breach of other obligations, Cross-default of the Issuer or a Material Subsidiary, Security enforced, Insolvency proceedings, Composition with creditors, Winding up, Illegality, Cessation of business, Analogous event, Delisting of the Notes
Negative Pledge	The Conditions contain a negative pledge pursuant to which the Issuer will not create or have outstanding, and will ensure that none of its material subsidiaries will create or have outstanding, any mortgage, charge, lien, pledge or other encumbrance or security interest (each a "Security Interest"), upon the whole or any part of its present or future business, undertaking, assets or revenues (including any uncalled capital) to secure any capital markets indebtedness or to secure any guarantee or indemnity in respect of any capital markets indebtedness*, without first securing the Notes equally

^{*} Means any present and future indebtedness (whether being principal, interest or other amounts) in the form of, or evidenced or represented by, bonds, notes, debentures or other similar debt instruments which are, or are of a type (and with terms of a type), customarily quoted, listed or traded on any regulated or unregulated stock exchange, over-the-counter or other securities market

2023 Sustainability Report



Sustainability beyond Cloud



WIIT's ESG journey and ambition

We integrate sustainability into our daily business.

We started our ESG journey voluntarily and with a structured approach nearly 4 years ago, with the publishing of 3 voluntary editions of our Sustainability Report, promoting stakeholder engagement activities and measuring ourselves on formalized goals to be achieved by 2030.

From FY2022, WIIT falls under the scope of application of the EU Non-financial Reporting Directive (NFRD Directive 2014/95/EU), which requires large listed companies with more than 500 employees to publish annually a Non-Financial Statement.

In 2023 we published the 2nd edition of our Group Non-Financial Statement.

Sustainability beyond cloud: WIIT's journey to date

The Premium Cloud

WIIT4 Innovation Climate

People



3 voluntary Sustainability Reports from 2019 to 2021

2nd Non financial Disclosure in 2023




ESG Plan, 15 measurable objectives for 2030, with intermediate target for 2025

Measure

- ESG Rating
 - **European Taxonomy** for Sustainable Finance

Risks and Governance



Integration of ESG in ERM
Dedicated ESG Governance
ESG Policies

Stakeholder engagement

ESG Plan 2030: the Group's sustainability goals

The ESG Plan is the Group's sustainability commitment between now and 2030.


15 long-term, measurable goals with intermediate targets to 2025, in line with the UN SDGs of the 2030 Agenda.

WIIT undertakes an annual monitoring of the progress of the goals and the related initiatives.


THE PREMIUM CLOUD		2023	2025	2030
Women in the Board of Directors	45% of the Board of Directors of WIIT S.p.A is composed of women	45% √	30%	45%
Women in Senior Management	30% of the Senior Management of WIIT S.p.A is made up of women	16%	20%	30%
ESG goals in Senior Management MBOs	100% of Senior Management of WIIT S.p.A with at least one ESG goal in their MBOs	38%	50%	100%
WIIT4INNOVATION		2023	2025	2030
Security Assessment	Security assessment (WSU) of 50 major customers	40%	50%	100%
Fault-tolerant IT infrastructures	1.500 kW of the total kW of the Group's IT infrastructure covered by Tier IV certification	788 kW	1.000 kW	1.500 kW
Co-innovation	More than 100 among companies, suppliers, start- ups, students, institutions and academics involved in co-innovation initiatives (e.g. hackathons or coding contests) to stimulate the search for innovative solutions in the field of cloud services	6	40	100
Digitalisation of non-profits Allocate WIIT services with a total contract value of up to 1% of turnover to non-profit organisations		0,2%	0,50%	1%
WIIT4CLIMATE			2025	2030
Energy Intensity	50% reduction in energy consumption for data storage in the data centres of the Parent Company compared to 2023	+21%	-20%	-50%
Green energy towards 0 emissions	100% of purchased electricity produced from renewable sources to reduce the Group's indirect emissions to zero (scope 2)	95%	70%	100%
Green corporate flee	70% of the company car fleet consists of hybrid/ electric cars	50%	30%	70%
Second life of IT asset	80% of replacement technology materials for high schools and academic and social institutions	29,47%	25%	80%
WIIT4PEOPLE		2023	2025	2030
Upskilling and Reskilling	100 people who participated in a multi-year mini-master's degree course organised by WIIT Academy aimed at upskilling and reskilling in technical and managerial fields	41	30	100
Knowledge Intensity	20% of technical personnel obtain at least one technical- specialist certification each year (ITIL, PMP, SAP, Microsoft, etc.)	20% √	15%	20%
ESG co-creation	Implementation of at least 1 ESG project per year proposed by employees and funded by the Group	4	4	10
Job Path	100% of the employees of the Group's Companies on a job path for internal growth after 24 months from acquisition	17,4%	75%	100%

The group's sustainability report: towards the 6th edition







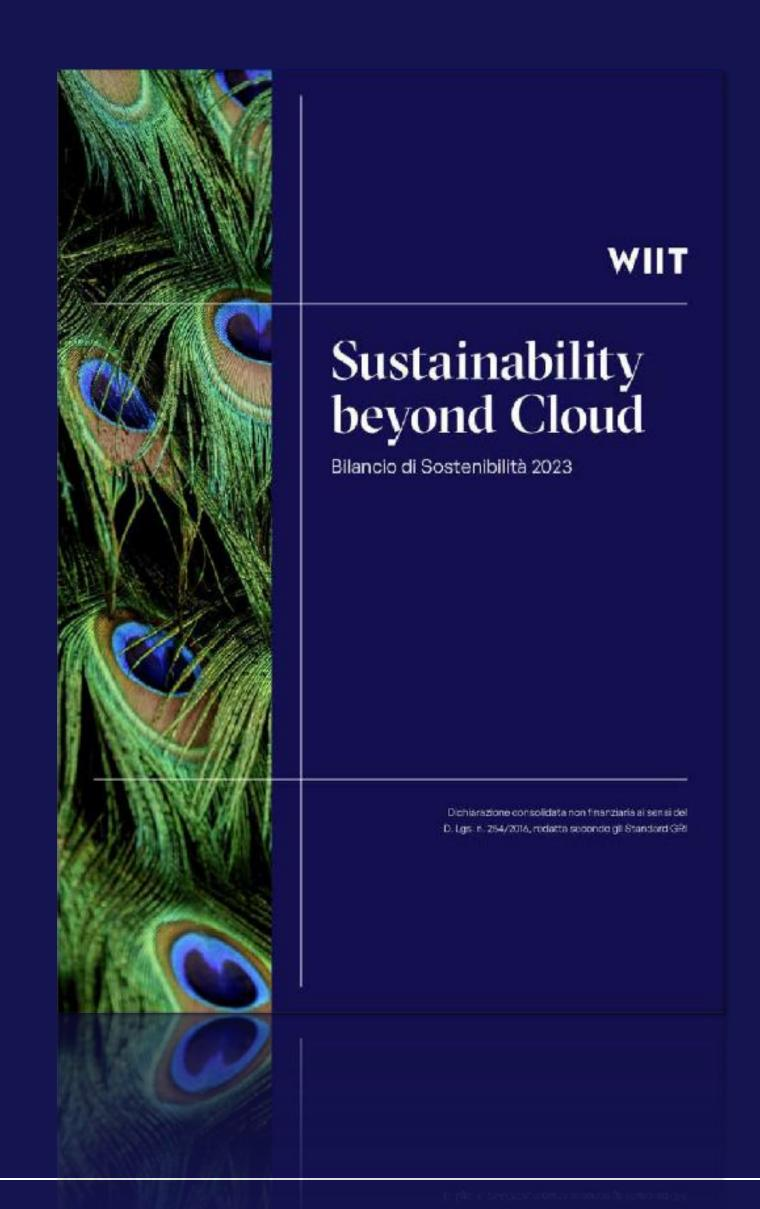




ESG Plan 2030: the Group's sustainability goals

In line with the indications of the new **GRI Standard 2021**, the document has been drafted to highlight the performance and progress of the initiatives carried out by the Group in relation to WIIT's material ESG issues and, not least, to provide the organisation's stakeholders with an accurate, comprehensive and transparent account of the results achieved.

The document, for the third consecutive year, has received an **external** assurance.



ESG Policy: our values and commitments

Our ESG Policy is a key element in the process of integrating sustainability into the Group's business.


It sets out the 5 values that guide what we do, the way we do it and that represent us not only as a company, but also as individuals.

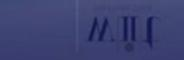


It lists the commitments that we intend to pursue to put sustainability at the heart of our growth process.

"Sustainability cannot remain only a good intention: we intend to translate it into a **shared commitment** to achieve ambitious goals that will elevate us above the clouds"

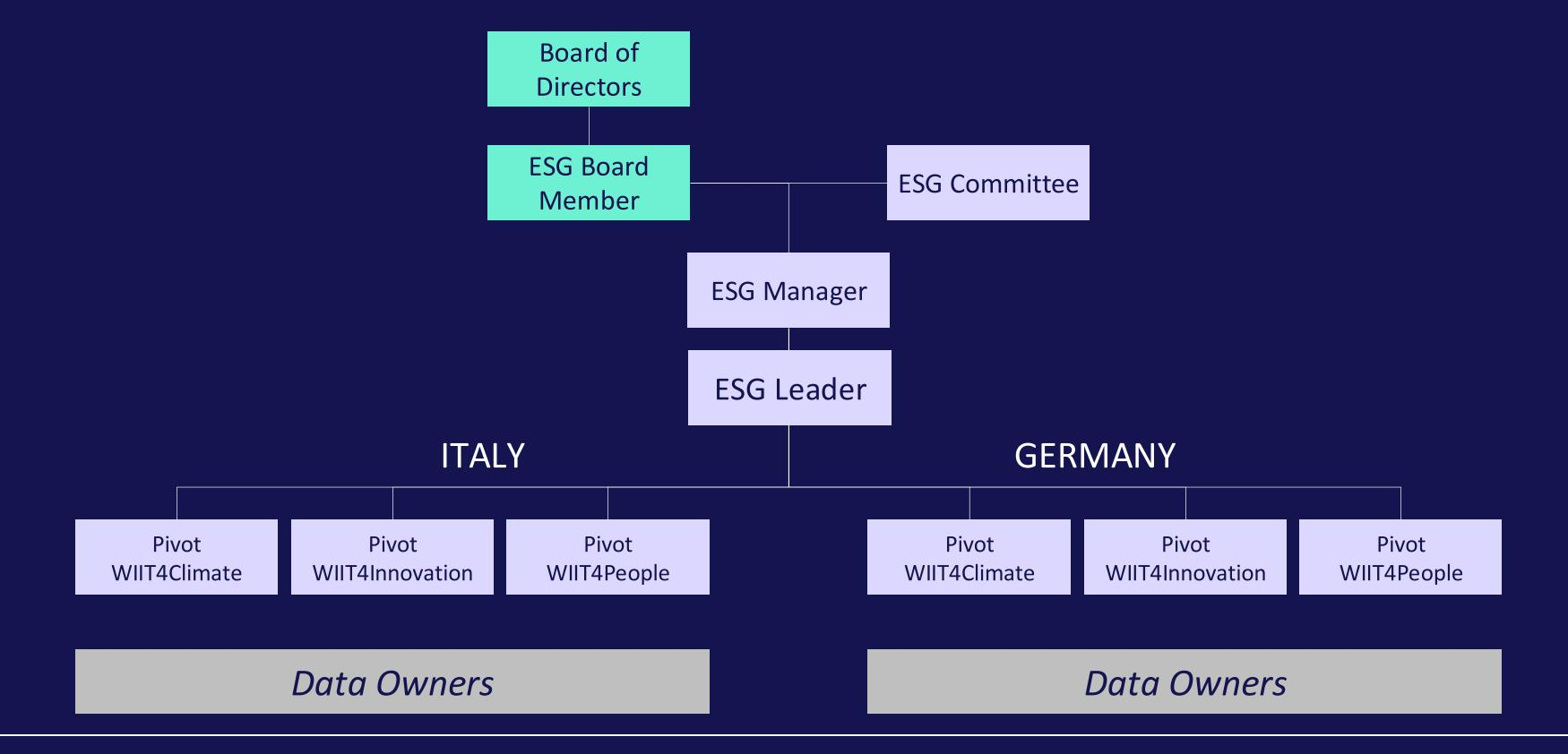
ALESSANDRO COZZI, CEO WIIT S.p.A.





ESG Governance: roles and responsibilities

WIIT S.p.A. has put in place a governance structure which ensures sustainability at various levels of its organization. The Model relies on the following roles and corporate bodies




ESG risks: sustainability and risk management integration

In February 2024, WIIT completed the update of the Group Risk Assessment.

This process ensures a gradual approach to the requirements of the new European Sustainability Reporting Standards (ESRS), with particular reference to the dual materiality analysis.

Based on the analyses conducted, 68 risks were identified, each of which was associated with a material ESG theme.



Sustainability in WIIT's Datacenters

2023

ITALY

100%

Of purchased energy is certified Green

0 tons of CO₂

Scope 2 Market Based¹ emissions

GERMANY

94%

Of purchased energy is certified Green

1.195 tons of CO_2

Scope 2 Market Based¹ emissions

WIIT's contribution to a greener and more ecofriendly digital infrastructure

A location-based method reflects the average emissions intensity of grids on which energy consumption occurs (using mostly grid-average emission factor data). A market-based method reflects emissions from electricity that companies have purposefully chosen (or their lack of choice.

Source: GHG Protocol - Scope 2 Guidance

ESG Procurement Policy: a common effort towards a sustainable supply chain

WIIT is committed to minimising negative environmental and social externalities in its value chain.

The Policy introduces a **set of ESG criteria** to be integrated into supplier selection, management and monitoring processes. WIIT is committed to working only with entities that demonstrate that they conduct their business in line with a number of international principles, including:

- the Universal Declaration of Human Rights;
- the United Nations Guiding Principles on Business and Human Rights;
- the Fundamental Conventions of the International Labour Organisation.



ESG Procurement Policy: Principles and key topics

Transparency	Responsability	Improvement
We guarantee the maximum transparency in the process of selection and evaluation of our suppliers.	We make our choices aware of the responsibility we have along the entire chain of Group value.	We involve our suppliers in continuous improvement processes, in order to spread best practices on the market.

1 Business Ethics

2 Environmental Sustainability

Protection of worker's rights

Protection of human's rights

5 Conflict minerals

From 2022 WIIT is a UN Global Compact signatory

WIIT has subscribed to the **UN Global Compact initiative**, a voluntary leadership platform for the development, implementation and spread of responsible business practices.

The platform invites companies to align their strategic operations with the **UNGC's Ten Principles on human rights**, labour, the environment and anticorruption, and to act in support of the UN goals and issues embodied in the Sustainable Development Goals (SDGs).

Launched in 2000, the Global Compact is the world's largest sustainability initiative, created to assist the private sector in managing risks of increasing complexity and opportunities in the environmental, social and governance fields.



9,500+ companies

3,000+ non-entrepreneur signatories

160+ countries

70+ local networks

ESG rating: major assessments received in 2022

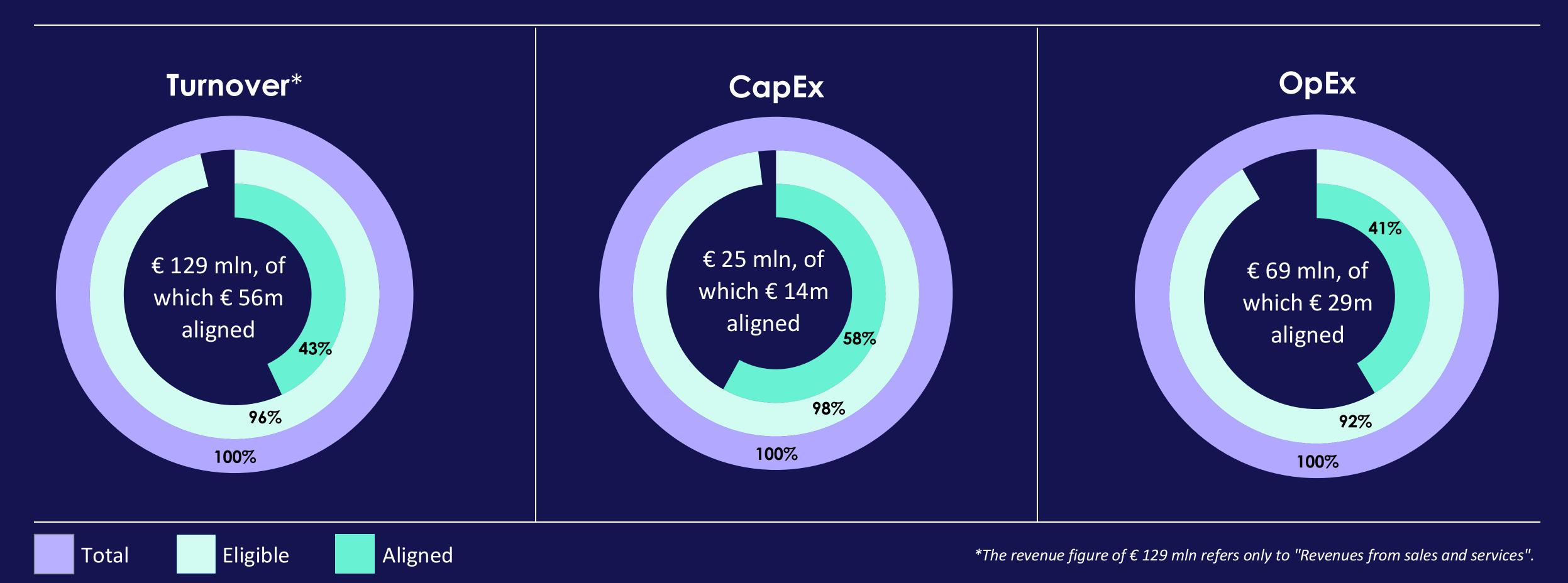


Rating	2020	2021	2022	Trend 2021-2022	Benchmark
GOVERNANCE	71	73	67	Я	↑
SOCIAL	43	51	49	И	↑
ENVIRONMENT	56	59	47	И	~
EXTERNAL STAKEHOLDERS	81	85	55	И	~
Rating	61	65	57	Я	↑

S&P Global Ratings

The 2022 result was 32/100 (+6 over the industry average)

96% of WIIT's turnover is eligible for the EU Taxonomy, with 43% aligned based on technical criteria.



Stakeholder Engagement: listening is at the heart of our ESG strategy

Stakeholder Day 2020

Topics that matter

When: January 2020

Who: 15 external stakeholders

Result: identify the 9 priority ESG

topics

Stakeholder Day 2021

ESG Plan 2030

When: February 2021

Who: 15 external stakeholders

Result: elaborate 18 ESG targets, the

ESG Plan 2030

Key Opinion Leaders 2022

Outlook from key knowledge leaders

When: February 2022

Who: 4 external Key Opinion Leaders

shared a view of the scenario

Result: reviewed outlook on the future

Stakeholder Day 2023

Topics that matter

When: October 2023

Who: 15 external stakeholders

Result: update of priority ESG topics and input on WIIT's sustainability

strategy.

The Premium Cloud: goals 2030

2030 target		2023	2025	2030
45% of the Board of Directors of WIIT S.p.A. is composed of women	4 out of 9 WIIT board members are women	45%	30%	45%
30% of the senior management of WIIT S.p.A. is made up of women	2 out of 13 executives and first reports to the CEO are women	16%	20%	30%
	5 out of 13 executives and first reports to the CEO have ESG goals in their MBOs	38%	50%	100%

WIIT4Innovation: goals 2030

2030 target		2023	2025	2030
Security assessment (WSU) on 50 major customers	Raising awareness of customers with respect to issues in Cybersecurity.	40%	50%	100%
1,500 kW of certified fault-tolerant (TIER-IV) IT infrastructure at the Group level	Construction of the first DC in Düsseldorf achieved Uptime TIER IV Facility certification	788 kW	1.000 kW	1.500 kW
More than 100 among companies, suppliers, start-ups, students, institutions and academics involved in coinnovation initiatives (e.g. hackathons or coding contests) to stimulate the search for innovative solutions in the field of cloud services	Digital 360 Awards and 2 editions of Rising Strong	6	40	100
Allocate WIIT services with a total contract value of up to 1% of revenue to nonprofit organizations	Also in 2023, WIIT partnered with nonprofits for the digital development of the third sector.	0.2%	0.50%	1%



WIIT4Climate: goals 2030

2030 target		2023	2025	2030
	WIIT S.p.A. consumes 74.84 MWh per Peta Byte of data stored in its Data Centers.	+21%	-20%	-50%
sources to reduce the Group's indirect emissions to zero	Of 37,313,257.5 kWh of purchased energy, 35,364,922.5 kWh are produced from renewable sources	95%	70%	100%
70% of the company car fleet consists of hybrid/electric cars	In 2023, out of 109 company cars 55 are hybrids.	50%	30%	70%
	In 2023, WIIT allocated 6.84% of its assets in replacement to redemption and 22.63% to donation	29.47%	25%	80%

WIIT4People: goals 2030

2030 target		2023	2025	2030
Idegree course organised by WIIT Academy aimed at	Mini-masters in communication and negotiation, methodology in PM and Service Management were held during 2023	41	30	100
20% of technical personnel obtain at least one technical- specialist certification each year (ITIL, PMP, SAP, Microsoft, etc.)	By 2023, 20% of technical resources have attained at least one technical specialist certification	20%	15%	20%
	Two social initiatives were launched during 2023: BeWIIT team building events and sponsorships	4	4	10
	The Job Path is extended to the 91 employees of WIIT Italy and the 17 employees of MyLoc.	17.4%	75%	100%

WIIT takes your business above the clouds

Corporate Presentation *March 2025*

